## INSTALLATION INSTRUCTION

ITEM NO.: RG140309ZJ

DESCRIPTION: 14-19 Nissan Rogue Elegant Low Runner Brackets -1920B(69-12)

## Attention:

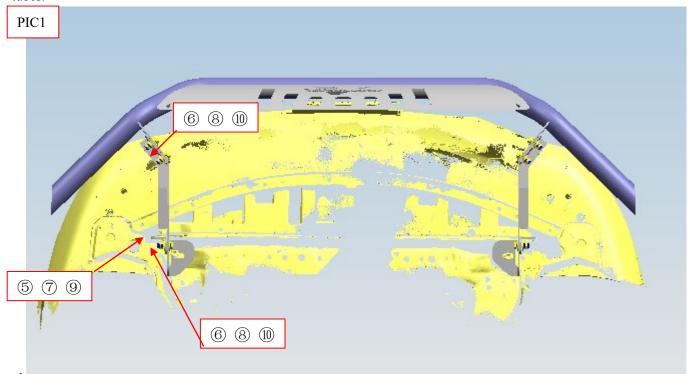
- Please read this installation menu before installing this part. Protect your car properly in case there is any scratch might happen.
- You may need to periodically to re-tighten all hardware for safety use after installation.
- Installation pictures are only for your reference, there might be some differences between pictures and real parts but no affection for your fitting.

## PART LIST

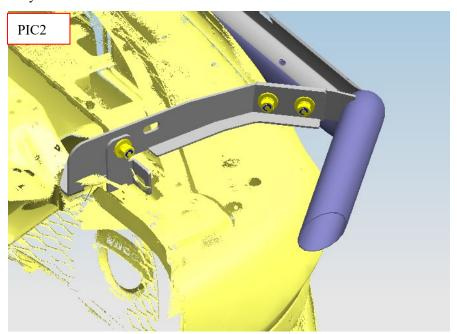
NO.	NAME	QTY	REMARK	NO.	NAME	QTY	REMARK
1	Base (right)	1		9	Spring Washer	2	Φ8
2	Base (left)	1		10	Spring Washer	6	Ф12
2	Right Bracket	1		(11)	Hexagon Nut	2	M8
4	Left Bracket	1		12)	Hexagon Nut	6	M12
(5)	Hexagon Bolt	2	M8*35				
6	Hexagon Bolt	6	M12*35				
7	Large Washer	4	Ф8*25*2.0				
8	Large Washer	12	Ф12*30*3.0				
The installation is the same on the left and right sides							

## INSTALLATION PROCEDURE

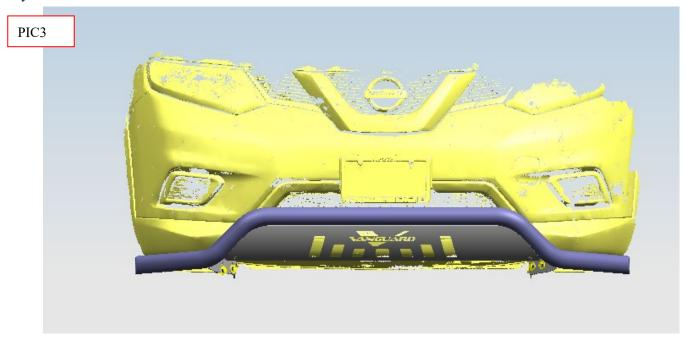
- Step 1: Refer to Part List to check if all hard ware are included.
- Step 2: Refer to the following pictures to assemble the side panel and brackets on the two main tubes.



Step 3:Install the bar body on the bracket and adjust the mounting position of the bracket according to the position of the bar body



Step 4: Check if all hard ware are installed and then fasten all to complete the installation. Easy Install refer Pic



Disclaimer: Caused due to improper installation initiates or some related problem and losses, are beyond our company's quality assurance.