## 2018-20 SUBARU ASCENT

## Double Layer Rear Guard

## VGRBG-1018-2071SS/1291-2071BK

# **Installation Instructions**

Thank you very much for choosing our products.

Please read the installation instruction carefully before using our product and be sure to fully understand the contents mentioned above for subsequent installation.

In addition, please keep properly the installation instruction for product maintenance in future.

#### Attentions

• The following symbols are used in this installation instruction.



Relevant matters must be obeyed for safety. Non-compliance may result in injury or other accidents.

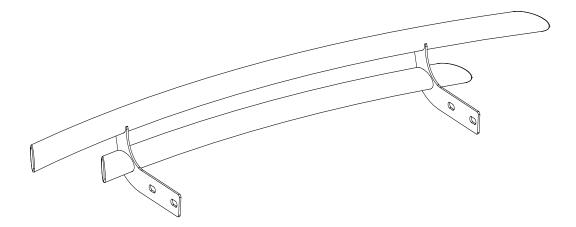
Please read carefully and obey strictly.



Relevant matters must be obeyed for the smooth installation and use.

- Non-compliance may cause the problems with vehicle. Please do not install that is not recorded in this instruction.
- Please forgive that we are not responsible for any consequences arising from the installation not according to our installation instruction.

A、read guard (1 pieces)	B、 mounting bracket (2 pieces, R、L)	C、M12*30 hex bolt (4 piece)	D、M12 (Φ12.5* Φ30*T2) Flat Washer (8 pieces)	E、M12 Lock Washer (4 pieces)	F、M12 HEX Nu (4 pieces)
the second			O	Ğ	
G、M8 T-BOLTS (30*12*3) (2 pieces)	H、M8 T-BOLTS (35*13*5) (2 pieces	I、M8 (Φ8.4*Φ 22*T1.5) Flat Washer	J、M8 Lock Washer (4 pieces)	K、M8 HEX Nut (4 pieces)	L、M8 plastic retainers (4 pieces)
T		(4 pieces)	pieces)		
Installation t	ools *Please pr	epare these tools b	efore installation.		
wrench 13/14		wrench 17/19			
2/0		2/0			
Attentions					
- The labels of actual installa		nside the thick wire fra	me is particularly imp	portant. Pay attenti	on to them in the
- Pay attention	to safety during ir	stallation.			



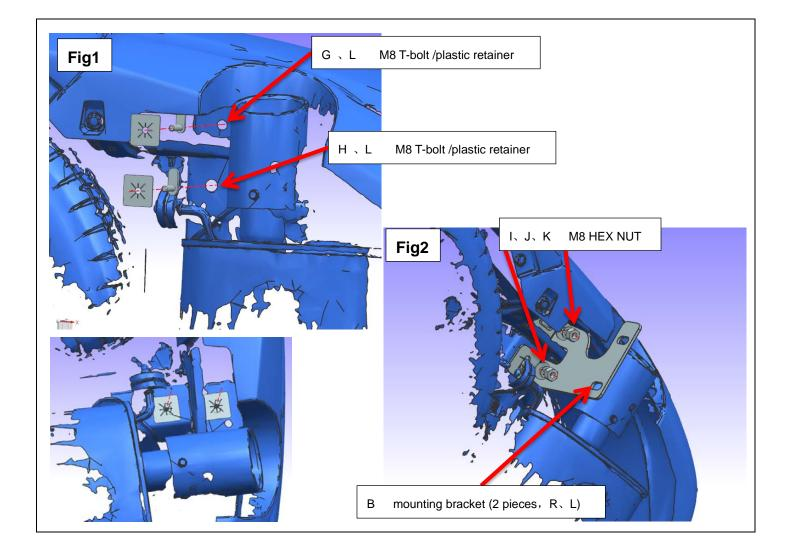

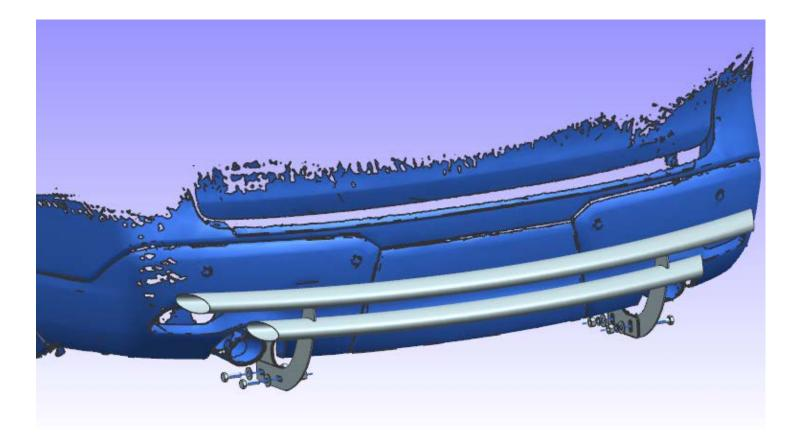


Fig3





## TIPS:

### = Routine Maintenance =

1) Please use neutral detergent to wet the soft cloth or suede and so on, then clean our product.

# 🥡 Note

- Do not use any hard objects such as brushes. Otherwise, it will cause surface scratches.
- Please protect the product from gasoline, light fuel, fuel oil, brake fuel, engine oil, paint thinner, sulphuric acid(battery liquid), wax remover, etc. Otherwise, it will cause product discoloration and dyeing. In case product come into contact with above objects, please use neutral detergent to wet the soft cloth or suede and so on, then clean our product and wash it with water quickly.