

# **INSTALLATION INSTRUCTIONS** PART # VGUBG-1182BK-LED 2014-2019 JEEP CHEROKEE BULL BAR WITH SKID PLATE

#### ITEM NO.: BBJPCE-SP

DESCRIPTION: 32.5" BULL BAR WITH SKID PLATE FOR CHEROKEE 2014-2019

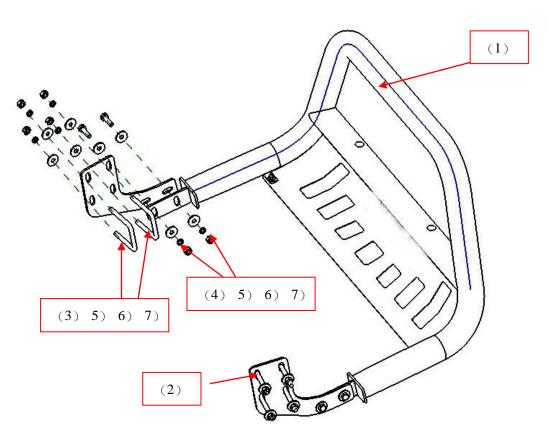
#### Attention:

- Please read this installation menu before installing this part. Protect your car properly in case there is any scratch might happen.
- During the installation you might remove some components from the car, please remember the position of the components so as to re-install them.
- You may need to periodically to re-tighten all hardware for safety use after installation.

#### Part list:

| NO. | NAME              | QTY | REMARK | NO. | NAME          | QTY | REMARK     |
|-----|-------------------|-----|--------|-----|---------------|-----|------------|
| (1) | Bull Bar          | 1   |        | (5) | Large Washer  | 16  | φ10*30*2.5 |
| (2) | Bracket           | 2   |        | (6) | Spring Washer | 12  | φ10        |
| (3) | U Bolt            | 4   | 245    | (7) | Hexagon Nut   | 12  | M10        |
| (4) | Hexagon Head Bolt | 4   | M10*35 |     |               |     |            |

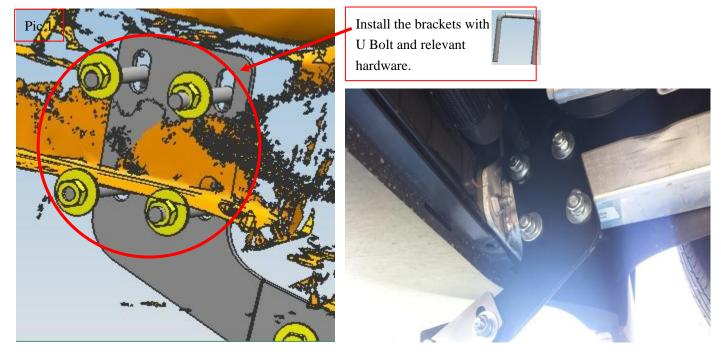
## **INSTALLATION PICTURES**




### **INSTALLATION PROCEDURES**

Step 1: Refer to the Part list to check if all the hardware are included.

Step 2: Distinguish the left and right according to the print R and L. It is easier for your installation by putting the bracket with its fastening pieces together.



Step 3: Install the side bar on the brackets and tighten up hardware after adjusting the brackets.



Step 4: Complete the installation.

**Disclaimer**: Caused due to improper installation initiates or some related problem and losses, are beyond our company's quality assurance.